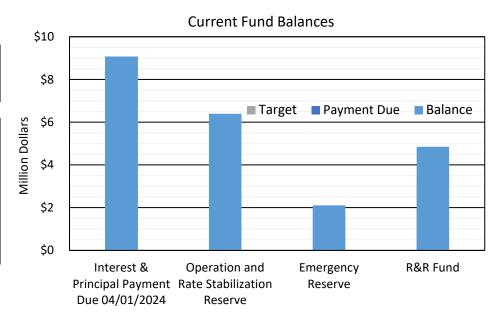


# GROUNDWATER REDUCTION PLAN MONTHLY OPERATIONS REPORT JANUARY 2024

#### Monthly Actual vs. Budgeted

	Actual	Budgeted	% Variance
Operating Revenues	\$4,581,163	\$3,919,234	15%
Operating Expenses	\$3,059,949	\$4,511,894	32%

Operating Fund Balance	\$34,053,038
Operating and Rate Stabilization Fund Balance	\$6,393,549
Months of Budgeted Operating Funds	18.98
Change from Previous Month	(\$1,186,673)
Interest & Principal Payment Due 10/1/2024	*\$25,596,839
Interest Payment Due 4/1/2024	*\$9,076,839
Balance in Debt Service Fund as of Month End	\$12,140,061
*Monthly debt service is ~\$2.9 million	

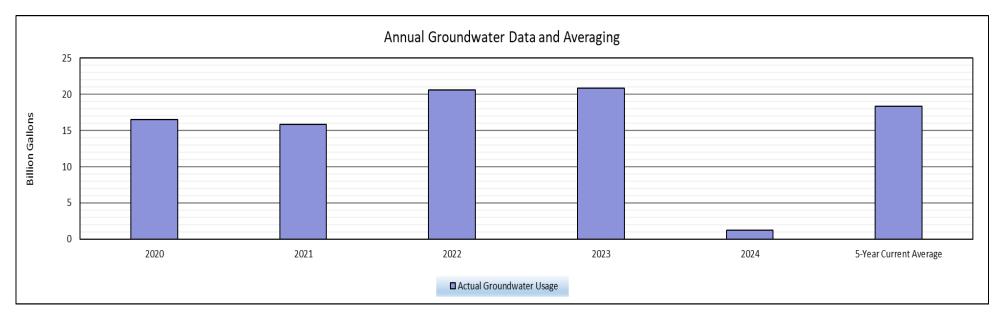


# **1.0 PARTICIPANT GROUNDWATER TRACKING**

The following information is related to the Joint GRP's groundwater usage and goals along with compliance with Lone Star Groundwater Conservation District's (LSGCD) rules and regulations.

## **1.1 GROUNDWATER DATA**

The purpose of the graph below is to track the GRP Participant's actual groundwater withdrawal. The graph provides actual groundwater withdrawals from the last five years, the current calendar year's groundwater withdrawals to date, and the current 5-year average.



#### **1.2 LONE STAR GROUNDWATER CONSERVATION DISTRICT REQUIREMENT STATUS**

The Joint GRP is compliant with Lone Star Groundwater Conservation District rules.

#### **1.3 PARTICIPANTS**

There are currently 149 Joint GRP Participants.

The following are recently received, new Joint GRP Contracts and/or amendments to existing Joint GRP Contract's exhibits:

• None at this time.



# **2.0 REPORTED WATER USAGE**

For the purpose of the GRP Monthly Operations Report, water usage is separated into three (3) categories; groundwater, alternative water source (AWS), and surface water withdrawal. Groundwater and AWS water usage is self-reported by Participants through an online reporting system (ORS), TrueBill. Pursuant to the GRP Rate Order, Participant water usage must be reported no later than ten (10) days from the end of the month. The water usage data in Sections 2.1 - 2.3 is as of January 31, 2024.

## 2.1 REPORTED GROUNDWATER USAGE

The amount of groundwater usage reported by GRP Participants for the month of January is **1,203,931,413** gallons.

#### 2.1.1 Top Five Groundwater Users

Top Five Groundwater User Usage in Gallons - January 2024					
City of Conroe	289,487,000				
SJRA - The Woodlands	136,987,000				
Aqua Texas	76,651,000				
Quadvest	64,101,000				
MSEC	50,134,300				
Total Gallons	617,360,300				

#### 2.2 REPORTED ALTERNATIVE WATER SOURCE USAGE

For the purpose of this report, reported AWS usage is separated into three (3) categories: surface water, Catahoula Aquifer usage, and reuse. The amount of AWS usage reported for the month of January is **283,278,448 gallons**. The AWS data reflected in the tables below are reported by source and Participant for the month of January.

#### 2.2.1 SURFACE WATER WITHDRAWAL

Surface water withdrawal is the amount of surface water that is metered through the Raw Water Intake. For the purpose of the GRP, the amount of surface water withdrawal from Lake Conroe for the month of January was **258,120,000** gallons.

#### 2.2.2 REPORTED SURFACE WATER USAGE

Reported Surface Water Usage in Gallons - January 2024	
SJRA - The Woodlands	144,732,000
City of Conroe	74,314,000
Southern Montgomery County MUD	9,031,000
Rayford Road MUD	7,609,000
Montgomery County MUD 99 (Also MUD 115 & MUD	
127)	7,250,000
MSEC Enterprises Montgomery Trace/Crown	
Oaks/Highland Ranch/Lake Forest/Shoreline	6,038,000
City of Oak Ridge North	2,254,000
Total Gallons	251,228,000

#### 2.2.3 REPORTED CATAHOULA AQUIFER USAGE

REPORTED CATAHOULA AQUIFER USAGE IN GALLONS - JANUARY 2024					
City of Willis	15,520,000				
Point Aquarius MUD	6,360,000				
Far Hills Utility District	4,841,000				
Corinthian Point MUD No. 2	1,643,000				
City of Conroe	0				
Total Gallons	28,364,000				

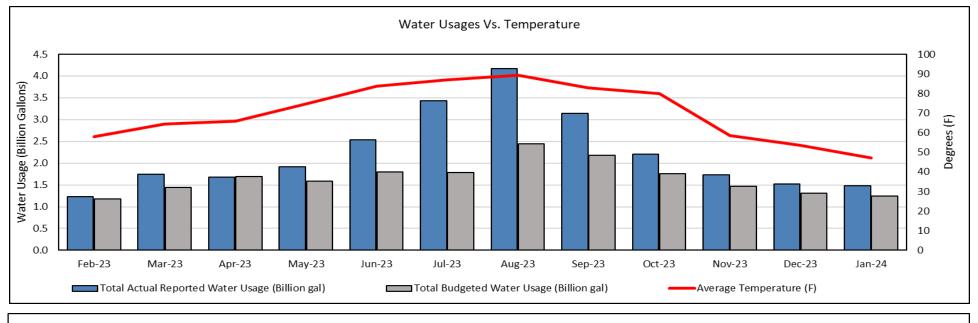
#### 2.2.4 REPORTED REUSE WATER

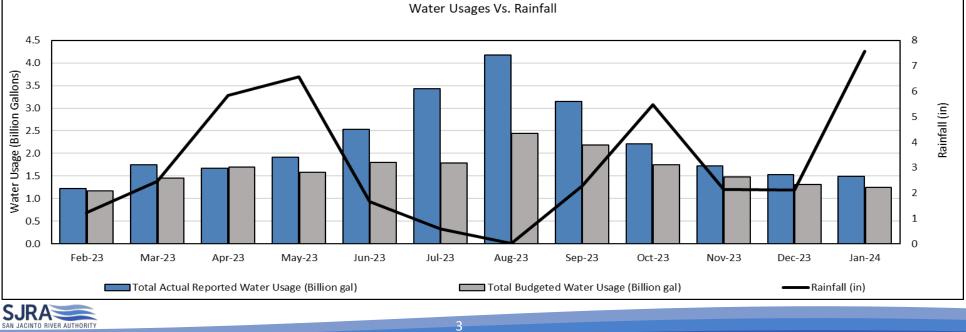
Reported Reuse Water Usage in Gallons - January 2024				
Southern Montgomery County MUD	3,639,448			
ClubCorp - Panther Trails	47,000			
Total Gallons	3,686,448			



## **2.3 ENVIRONMENTAL FACTORS**

Environmental factors have a direct impact on the amount of water used. For the purposes of this report, precipitation and monthly temperature averages are being tracked. The weather information is from the National Oceanic and Atmospheric Administration (NOAA) weather station at the Conroe-North Houston Regional Airport. Weather information will be updated as it becomes available.





# **3.0 DIVISION UPDATES**

#### **3.1 Key Performance Indicators**

Key Performance Indicators (KPIs) are tracked by fiscal year. Performance measurement is an essential management tool to help decision makers set a course to improve their organizations. In order to gauge current performance and set reasonable targets for the future, the GRP Division utilizes the American Water Works Association (AWWA) Utility Benchmarking Program. AWWA's Benchmarking Program was developed to help utilities track their own data and compare it to established standards among water industry peers.

		SJRA GRP		AWWA Benchmark					
	Monthly	FYTD	FY23 Goal	75th	Median	25th			
Preventative Maintenance %	49%	56%	50%	79%	57%	38%			
Regulatory Compliance (Water)	100%	100%	100%	100%	100%	100%			
Regulatory Compliance (LSGCD)	100%	100%	100%						

## **3.2 DROUGHT CONTINGENCY PLAN TRIGGERS/STATUS**

GRP's Drought Contingency Plan is located on the SJRA website under the Information Library within the SJRA GRP website.

## **3.3 PUBLIC COMMUNICATION ACTIVITIES**

• None at this time.

#### **3.4 UPCOMING ACTIVITIES**

• None at this time.



# **4.0** FINANCIAL

## **4.1 ACTUAL TO BUDGET COMPARISON**

#### San Jacinto River Authority – GRP Operating and Repair/Replacement Actual to Budget Comparison For the Three Months Ending January 31, 2024

 			,	, _,						
	ary	<b>.</b>				YTD		., .		Annual
 Actual		Budget		Actual		Budget		variance		Budget
\$ 4,518,163	\$	3,919,234	\$	30,397,960	\$	24,988,575	\$	5,409,385	\$	62,351,778
\$ 632,426	\$	10,634	\$	3,066,348	\$	52,570	\$	3,013,778	\$	125,208
\$ 365,125	\$	384,041	\$	1,673,533	\$	1,936,627	\$	263,094	\$	5,005,281
412,162		200,017		1,374,940		1,162,083		(212,856)		2,883,700
12,901		25,547		136,711		146,965		10,254		356,369
2,119,833		3,689,778		6,087,062		8,196,602		2,109,540		15,065,026
965		333		965		1,669		704		4,000
		,		· · · · · · · · · · · · · · · · · · ·		,		,		2,020,020
	•			/	•		•			539,801
\$ 3,059,949	\$	4,511,894	\$	9,949,954	\$	12,505,002	\$	2,555,048	\$	25,874,196
\$ 1,512,807	\$	1,512,807	\$	7,611,248	\$	7,611,248	\$	0	\$	18,200,894
\$ 4,572,756	\$	6,024,701	\$	17,561,202	\$	20,116,250	\$	2,555,048	\$	44,075,090
\$ 577,833	\$	(2,094,833)	\$	15,903,106	\$	4,924,895	\$	10,978,212	\$	18,401,896
\$ 26,168	\$	126,648	\$	70,993	\$	1,133,240	\$	1,062,248	\$	2,164,781
\$ (1,376,667)	\$	(1,376,667)	\$	(6,833,334)	\$	(6,833,334)	\$	-	\$	(16,470,000)
-		-		-		-		-		-
-		-		-		-		-		300,000
-		-		-		-		-		(67,115)
(335,910)		-		(3,210,904)		-		(3,210,904)		-
\$ (1,712,576)	\$	(1,376,667)	\$	(10,044,238)	\$	(6,833,334)	\$	(3,210,904)	\$	(16,237,115)
\$ (1,160,911)	\$	(3,598,148)	\$	5,787,876	\$	(3,041,679)	\$	8,829,555	\$	0
\$ \$ \$ \$ \$ \$ \$ \$ \$	Janu           Actual           \$ 4,518,163           \$ 632,426           \$ 365,125           412,162           12,901           2,119,833           965           116,909           32,054           \$ 3,059,949           \$ 1,512,807           \$ 4,572,756           \$ 577,833           \$ 26,168           \$ (1,376,667)           -      -     <	January Actual           \$         4,518,163         \$           \$         632,426         \$           \$         365,125         \$           \$         365,125         \$           \$         365,125         \$           \$         365,125         \$           \$         365,125         \$           \$         365,125         \$           \$         365,125         \$           \$         365,125         \$           \$         365,125         \$           \$         365,125         \$           \$         365,125         \$           \$         365,126         \$           \$         365,910         \$           \$         1,512,807         \$           \$         4,572,756         \$           \$         26,168         \$           \$         26,168         \$           \$         (1,376,667)         \$           -         -         -           -         -         -           -         -         -           -         -         -           -	Actual         Budget           \$         4,518,163         \$         3,919,234           \$         632,426         \$         10,634           \$         632,426         \$         10,634           \$         365,125         \$         384,041           412,162         200,017         12,901         25,547           2,119,833         3,689,778         965         333           965         333         116,909         168,329           32,054         43,850         \$         3,059,949         \$           \$         1,512,807         \$         1,512,807           \$         1,512,807         \$         1,512,807           \$         1,512,807         \$         1,512,807           \$         1,512,807         \$         1,512,807           \$         1,512,807         \$         1,512,807           \$         26,168         \$         126,648           \$         (1,376,667)         \$         (1,376,667)           \$         (1,376,667)         \$         (1,376,667)           \$         (1,712,576)         \$         (1,376,667)	January Actual         Budget           \$         4,518,163         \$         3,919,234         \$           \$         632,426         \$         10,634         \$           \$         632,426         \$         10,634         \$           \$         632,426         \$         10,634         \$           \$         632,426         \$         10,634         \$           \$         632,426         \$         10,634         \$           \$         632,426         \$         10,634         \$           \$         632,426         \$         10,634         \$           \$         365,125         \$         384,041         \$           \$         365,125         \$         384,041         \$           \$         365,125         \$         384,041         \$           \$         312,901         25,547         20,00,017         \$           \$         3,059,949         \$         4,511,894         \$           \$         1,512,807         \$         1,512,807         \$           \$         26,168         \$         126,648         \$           \$         26,1	January         Budget         Actual           \$ 4,518,163 \$ 3,919,234 \$ 30,397,960         \$ 632,426 \$ 10,634 \$ 3,066,348           \$ 632,426 \$ 10,634 \$ 3,066,348           \$ 365,125 \$ 384,041 \$ 1,673,533           412,162 200,017 1,374,940           12,901 25,547 136,711           2,119,833 3,689,778 6,087,062           965 333 965           116,909 168,329 535,836           32,054 43,850 140,907           \$ 3,059,949 \$ 4,511,894 \$ 9,949,1554           \$ 1,512,807 \$ 1,512,807 \$ 7,611,248           \$ 4,572,756 \$ 6,024,701 \$ 17,561,202           \$ 577,833 \$ (2,094,833) \$ 15,903,106           \$ 26,168 \$ 126,648 \$ 70,993           \$ (1,376,667) \$ (1,376,667) \$ (6,833,334)           -         -           -         -           -         -           -         -           -         -           -         -           -         -           -         -           -         -           -         -           -         -           -         -           \$ 1,512,807 \$ (1,376,667) \$ (1,376,667)           \$ 26,168 \$ 126,648 \$ 70,993           \$ (1,376,667) \$ (1,376,667) \$ (0,44,238)   <	January         Actual           S $4,518,163$ \$ $3,919,234$ \$ $30,397,960$ \$           \$ $4,518,163$ \$ $3,919,234$ \$ $30,397,960$ \$           \$ $632,426$ \$ $10,634$ \$ $3,066,348$ \$           \$ $632,426$ \$ $10,634$ \$ $3,066,348$ \$           \$ $365,125$ \$ $384,041$ \$ $1,673,533$ \$           \$ $365,125$ \$ $384,041$ \$ $1,673,533$ \$           \$ $365,125$ \$ $384,041$ \$ $1,673,533$ \$           \$ $365,125$ \$ $384,041$ \$ $1,673,533$ \$ $2,119,833$ $3,689,778$ $6,087,062$ \$ $965$ $333$ $965$ $116,909$ $168,329$ $535,836$ $140,907$ \$ $3,059,949$ \$ $4,511,894$ \$ $9,949,954$ \$           \$	January Actual         Budget         Actual         YTD Budget           \$ 4,518,163         \$ 3,919,234         \$ 30,397,960         \$ 24,988,575           \$ 632,426         \$ 10,634         \$ 30,66,348         \$ 24,988,575           \$ 632,426         \$ 10,634         \$ 3,066,348         \$ 52,570           \$ 365,125         \$ 384,041         \$ 1,673,533         \$ 1,936,627           \$ 412,162         200,017         1,374,940         1,162,083           \$ 12,901         25,547         136,711         146,965           \$ 2,119,833         3,689,778         6,087,062         8,196,602           \$ 965         333         965         1,669           \$ 116,909         168,329         535,836         841,707           \$ 3,059,949         \$ 4,511,894         \$ 9,949,954         \$ 12,505,002           \$ 1,512,807         \$ 1,512,807         \$ 7,611,248         \$ 7,611,248           \$ 4,572,756         \$ 6,024,701         \$ 17,561,202         \$ 20,116,250           \$ 577,833         \$ (2,094,833)         \$ 15,903,106         \$ 4,924,895           \$ 26,168         \$ 126,648         \$ 70,993         \$ 1,133,240           \$ (1,376,667)         \$ (1,376,667)         \$ (6,833,334)         \$ (6,	January         Budget         Actual         YTD Budget           \$ 4,518,163         \$ 3,919,234         \$ 30,397,960         \$ 24,988,575         \$ \$ 632,426         \$ 10,634         \$ 30,397,960         \$ 24,988,575         \$ \$ 632,426         \$ 10,634         \$ 3,066,348         \$ 24,988,575         \$ \$ 632,426         \$ 10,634         \$ 3,066,348         \$ 52,570         \$ \$ 3,066,348         \$ 52,570         \$ \$ 1,2901         \$ 25,547         \$ 136,711         \$ 146,905         \$ 2,119,833         \$ 3,689,778         \$ 6,087,062         \$ 8,196,602         \$ 965         \$ 333         \$ 965         \$ 1,669           965         3333         965         \$ 1,669         \$ 146,909         \$ 168,329         \$ 535,836         \$ 841,707           32,054         43,850         140,907         \$ 219,350         \$ \$ 3,059,949         \$ 4,511,894         \$ 9,949,954         \$ 12,505,002         \$ \$ \$ \$ \$ 1,512,807         \$ 7,611,248         \$ 7,611,248         \$ \$ 20,116,250         \$ \$ \$ \$ \$ \$ \$ \$ \$ \$ \$ \$ \$ \$ \$ \$ \$ \$ \$	January         Budget         Actual         YTD Budget         Variance           \$         4,518,163         \$         3,919,234         \$         30,397,960         \$         24,988,575         \$         5,409,385           \$         632,426         \$         10,634         \$         3,066,348         \$         52,570         \$         3,013,778           \$         365,125         \$         384,041         \$         1,673,533         \$         1,936,627         \$         263,094           412,162         200,017         1,374,940         1,162,083         (212,856)         10,254           2,119,833         3,689,778         6,087,062         8,196,602         2,109,540           965         333         965         1,669         704           116,909         168,329         535,836         841,707         305,871           32,054         43,850         140,907         219,350         78,443           \$         1,512,807         \$         1,512,807         \$         15,903,106         \$         4,924,895         \$         10,978,212           \$         26,168         \$         126,648         \$         70,993         \$         1,1	January         Budget         Actual         YTD Budget         Variance           \$         4,518,163         \$         3,919,234         \$         30,397,960         \$         24,988,575         \$         5,409,385         \$           \$         632,426         \$         10,634         \$         30,066,348         \$         52,570         \$         3,013,778         \$           \$         365,125         \$         384,041         \$         1,673,533         \$         1,936,627         \$         263,094         \$           \$         365,125         \$         384,041         \$         1,673,533         \$         1,936,627         \$         263,094         \$           \$         365,125         \$         384,041         \$         1,673,533         \$         1,936,627         \$         263,094         \$           \$         365,125         \$         384,041         \$         1,673,533         \$         1,936,627         \$         263,094         \$           \$         3,050         333         965         1,669         704         146,905         10,254         \$         2,109,540         \$         219,350         78,443         \$

\*Revenues include actual billings including short-pays and failure to pays.

\*\*Includes interest & penalty on Past Due Accounts Receivable. Majority of the balance remains uncollected. 24,558,928 \$

\*\*\* Total Past Due Receivables 60+ days at 1/31/2024



5

# **5.0 PROJECTS AND FUNDING**

## **5.1 INTERNAL GRP PROJECTS**

## **RECOVERY BASINS**

• Substantial completion walk through was held January 29, 2024. This marks the beginning of the warranty period. Final punch list items were documented and will be completed prior to final completion at the end of February.

# **5.2 EXTERNAL GRP PROJECTS**

• None at this time.



# **GRP ACRONYMS AND DEFINITIONS**

## ACRONYMS

# DEFINITIONS

AWS	Alternative Water Source	Groundwater Management	Joint planning group created by the Texas state legislation to provide consideration for the conservation, preservation, protection,
AWWA	American Water Works Association	Area 14	recharging, and prevention of waste of the groundwater, and of groundwater reservoirs or their subdivisions, and to control subsidence
FY	Fiscal Year		caused by withdrawal of water from those groundwater reservoirs or their subdivisions, consistent with the objectives of Section 59, Article
FYTD	Fiscal Year To Date		XVI, Texas Constitution.
GMA 14	Groundwater Management Area 14	Groundwater Reduction Plan (GRP)	The document developed and filed with the LSGCD indicating SJRA's plan to reduce groundwater pumpage. The GRP is administered by the SJRA, including any supplements, revisions, or amendments.
GPY	Gallons Per Year	Groundwater	
GRP	Groundwater Reduction Plan	User	An entity that produces groundwater.
КРІ	Key Performance Indicator	GRP Administrator	The SJRA General Manager's designee who administers the SJRA Groundwater Reduction Plan and GRP Contract with GRP Participants.
LSGCD	Lone Star Groundwater Conservation District	GRP Contract	Contract between the SJRA and a Participant to be included in the SJRA's efforts to conserve groundwater.
ORS	Online Reporting System	Joint GRP	GRP which is prepared to include (takes into account) groundwater users
SJRA	San Jacinto River Authority		who have executed a GRP Contract with the SJRA to join the SJRA's GRP.
TCEQ	Texas Commission on Environmental Quality	Participant(s)	Regulated User(s) that enters into and remains subject to a written agreement with the SJRA to be included in the SJRA's GRP and includes
TWDB	Texas Water Development Board		the legal successors or assigns of Participant(s).
		Regulated User(s)	Any public or private entity or person that is or becomes subject to the District Regulatory Plan established by the LSGCD and includes any amendments, revisions or supplements thereto as June be adopted by the LSGCD.
		SJRA GRP Division	Division of the SJRA responsible for GRP compliance, and the management, administration, operation and maintenance of the surface water transmission system.

To view copies of previous Agendas, Minutes, and Monthly Operations Report, please visit our website at <u>www.sjra.net/grp</u>.

7

